



July 28, 2022

First Quarter Fiscal 2023 Earnings Release and Conference Call



Forward-Looking Statements

Forward-Looking Statements. This presentation contains forward-looking statements within the meaning of Section 27A of the Securities Act of 1933. Section 21E of the Securities Exchange Act of 1934 and the Private Securities Litigation Reform Act of 1995. Forward-looking statements may be identified by the context of the statement and generally arise when the Company is discussing its beliefs, estimates or expectations as to future events. These statements are not historical facts or quarantees of future performance but instead represent only the Company's belief at the time the statements were made regarding future events which are subject to certain risks, uncertainties and other factors, and many of which are outside the Company's control. Actual results and outcomes may differ materially from what is expressed or forecast in such forward-looking statements. The principal risks and uncertainties that may affect the Company's actual performance include the following: the cyclical and seasonal nature of the Company's businesses; fluctuations in public infrastructure expenditures; adverse weather conditions; the fact that our products are commodities and that prices for our products are subject to material fluctuation due to market conditions and other factors beyond our control; availability of raw materials; changes in the costs of energy, including, without limitation, natural gas, coal and oil, and the nature of our obligations to counterparties under energy supply contracts, such as those related to market conditions (for example, spot market prices), governmental orders and other matters; changes in the cost and availability of transportation; unexpected operational difficulties, including unexpected maintenance costs, equipment downtime and interruption of production; material nonpayment or non-performance by any of our key customers; inability to timely execute announced capacity expansions; difficulties and delays in the development of new business lines; governmental regulation and changes in governmental and public policy (including, without limitation, climate change and other environmental regulation); possible outcomes of pending or future litigation or arbitration proceedings; changes in economic conditions or the nature or level of activity in any one or more of the markets or industries in which the Company or its customers are engaged; severe weather conditions (such as winter storms, tornados and hurricanes)

and their effects on our facilities, operations and contractual arrangements with third parties; competition: cyber-attacks or data security breaches; announced increases in capacity in the aypsum wallboard and cement industries; changes in the demand for residential housing construction or commercial construction or construction projects undertaken by state or local governments; the availability of acquisitions or other growth opportunities that meet our financial return standards and fit our strategic focus; risks related to pursuit of acquisitions, joint ventures and other transactions or the execution or implementation of such transactions, including the integration of operations acquired by the Company; general economic conditions; and changes in interest rates and the resulting effects on the Company and demand for our products. For example, increases in interest rates, decreases in demand for construction materials or increases in the cost of energy (including, without limitation, natural gas, coal and oil) or the cost of our raw materials could affect the revenue and operating earnings of our operations. In addition, changes in national or regional economic conditions and levels of infrastructure and construction spending could also adversely affect the Company's result of operations. Finally, any forward-looking statements made by the Company are subject to the risks and impacts associated with natural disasters, pandemics or other unforeseen events, including, without limitation, the COVID-19 pandemic and responses thereto designed to contain its spread and mitigate its public health effects, as well as their impact on economic conditions, capital and financial markets. Any resurgence of the COVID-19 pandemic and responses thereto may disrupt our business operations or have an adverse effect on demand for our products. These and other factors are described in the Company's Annual Report on Form 10-K for the fiscal year ended March 31, 2022 and subsequent quarterly and annual reports upon filing. These reports are filed with the Securities and Exchange Commission. All forward-looking statements made herein are made as of the date hereof, and the risk that actual results will differ materially from expectations expressed herein will increase with the passage of time. The Company undertakes no duty to update any forward-looking statement to reflect future events or changes in the Company's expectations..



Fiscal Year 2023 First Quarter Highlights

Quarter exceeded expectations

Delivered another consecutive quarter of record results

- Revenue up 18% to record \$561 million
- Gross profit margin increased 30 bps to 26.9%
- Adjusted EPS up 25% to \$2.82

Executed on market opportunities

- Pricing actions helped mitigate increased energy costs
- Expanded footprint with acquisition of concrete and aggregates business in northern Colorado, already contributing to revenue this quarter

Returned \$119 million to shareholders

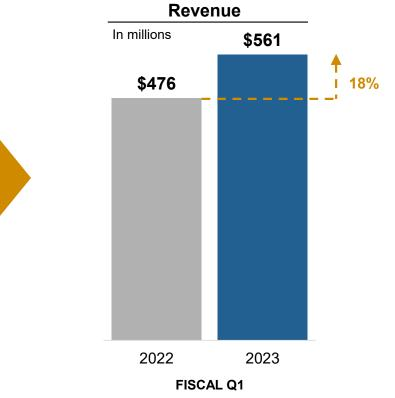
- Repurchased approximately 884,000 shares for \$110 million
- Paid quarterly dividend of \$0.25 per share



Record Revenue Up 18%

INCREASE DRIVEN BY:

- Higher Cement and Wallboard sales prices
- Increased Wallboard sales volume



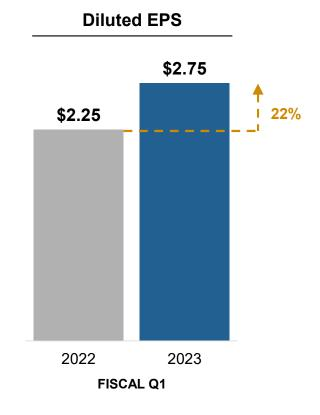




INCREASE REFLECTS:

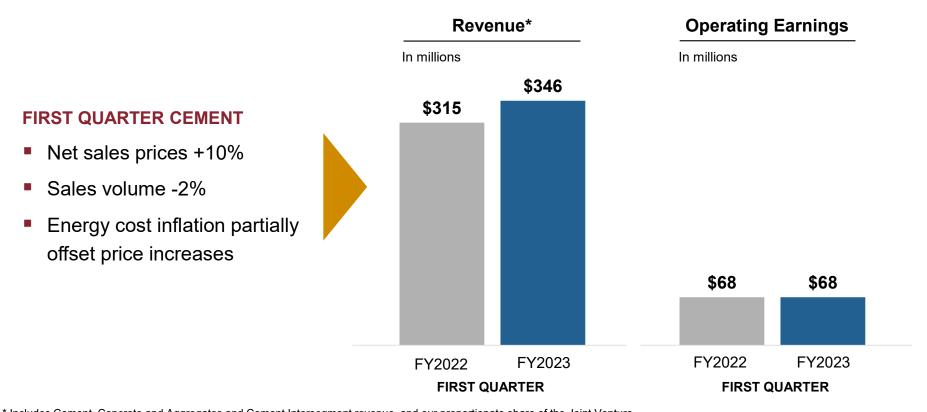
- Robust price improvement across all products
- Reduced share count due to share buybacks





Heavy Materials First Quarter Results Reflect Strong Price Momentum





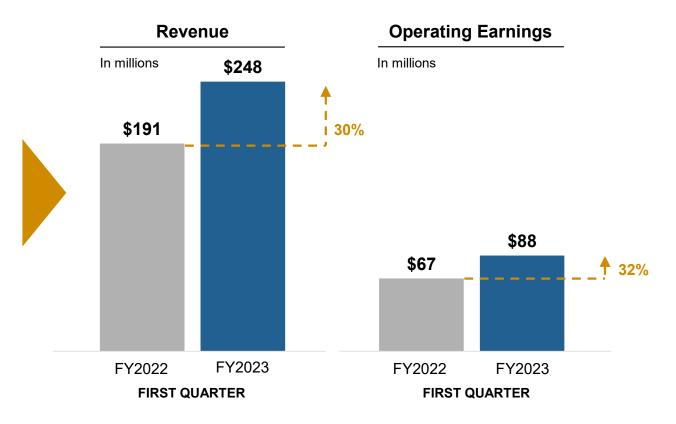
^{*} Includes Cement, Concrete and Aggregates and Cement Intersegment revenue, and our proportionate share of the Joint Venture

Light Materials First Quarter Results Driven by Higher Wallboard Sales Price and Volume Growth



FIRST QUARTER WALLBOARD

- Net sales prices +24%
- Sales volume +5%





Strong Cash Flow Generation

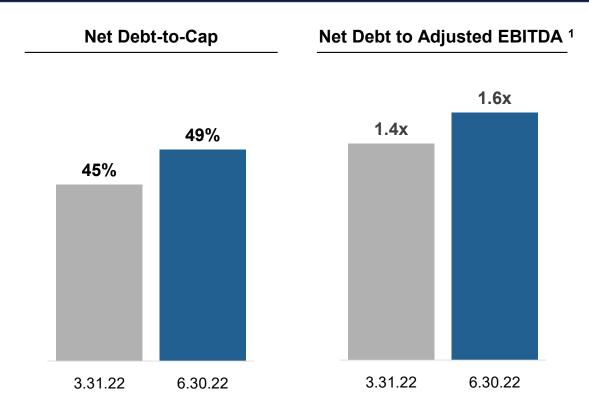
\$125 million of cash flow from operations

	Quarter ended June 30 in millions		
	2021	2022	
Operating Cash Flow ¹	\$111	\$125	+
Capex, net	(12)	(15)	
Free Cash Flow	\$99	\$110	
Acquisition Spending	_	(121)	
Dividends Paid	_	(10)	
Share Repurchases	(62)	(110)	
Change in Debt	_	181	
Other	6	(1)	
Net Change in Cash Balance	\$43	\$49	

¹ Includes depreciation of \$32 million and \$34 million for the quarter ended June 30, 2021 and 2022, respectively.



Capital Structure Provides Significant Financial Flexibility



^{1 &}quot;Net Debt to Adjusted EBITDA" is defined as Net Debt divided by Adjusted EBITDA. Net Debt to Adjusted EBITDA and Adjusted EBITDA are non-GAAP financial measures and are described in the Appendix.



Question & Answer





Thank you for participating in today's conference call web cast.

An archive of this web cast will be available at eaglematerials.com later today.



Appendix





Reconciliation of EBITDA and Adjusted EBITDA

	Fiscal Year ended March 31, 2022	TTM June 30, 2022
	In millions	
Net Earnings, as reported	\$374	\$384
Income Tax Expense	101	106
Interest Expense	31	31
Depreciation, Depletion and Amortization	129	131
EBITDA	635	653
Purchase Accounting Impact ¹	-	1
Premium Paid on Early Retirement of Senior Notes	8	8
Stock-based Compensation	14	17
Adjusted EBITDA	\$657	\$679

We present Earnings before Interest, Taxes, Depreciation and Amortization (EBITDA) and Adjusted EBITDA to provide more consistent comparison of operating performance from period to period. EBITDA is a non-GAAP financial measure that provides supplemental information regarding the operating performance of our business without regard to financing methods, capital structures or historical cost basis. Adjusted EBITDA is also a non-GAAP financial measure that excludes the impact from non-routine items, such as purchase accounting (Non-routine Items) and stock-based compensation. Management uses EBITDA and Adjusted EBITDA as alternative bases for comparing the operating performance of Eagle from period to period and for purposes of its budgeting and planning processes. Adjusted EBITDA may not be comparable to similarly titled measures of other companies because other companies may not calculate Adjusted EBITDA in the same manner. Neither EBITDA nor Adjusted EBITDA should be considered in isolation or as an alternative to net income, cash flow from operations or any other measure of financial performance in accordance with GAAP. The table beside shows the calculation of EBITDA and Adjusted EBITDA and reconciles them to net earnings in accordance with GAAP for the fiscal year ended March 31, 2022, and the trailing twelve-month period ended June 30, 2022.

¹ Represents the cost impact of purchase accounting on inventory valuations.



Reconciliation of Net Debt to Adjusted EBITDA

	As of March 31, 2022	As of June 30, 2022		
	In millions	In millions		
Total debt, excluding debt issuance costs	\$950	\$1,131		
Cash and cash equivalents	19	68		
Net Debt	\$931	\$1,063		
Adjusted EBITDA	\$657	\$679		
Net Debt to Adjusted EBITDA	1.4x	1.6x		

GAAP does not define "Net Debt" and it should not be considered as an alternative to cash flow or liquidity measures defined by GAAP. We define Net Debt as total debt minus cash and cash equivalents to indicate the amount of total debt that would remain if the Company applied the cash and cash equivalents held by it to the payment of outstanding debt. The Company also uses "Net Debt to Adjusted EBITDA," which it defines as Net Debt divided by Adjusted EBITDA from Continuing Operations, as a metric of its current leverage position. We present this metric for the convenience of the investment community and rating agencies who use such metrics in their analysis, and for investors who need to understand the metrics we use to assess performance and monitor our cash and liquidity positions.